

SF SERIES®

Submersible, Solids-Handling Pumps





More than ever, we continue to update our factories, processes, research and development, and engineering to ensure that our pumps and systems are among the most reliable and efficient in the world.

While much of Gorman-Rupp's reputation has been built on the success of our self-priming pumps, we have been producing high-quality, long-lasting submersible pumps since 1960.

The SF Series® line of submersible pumps continues the tradition of excellence. SF Series submersible solids-handling pumps optimize pumping efficiencies and include multiple features to help ease the maintenance process. Built to last, these pumps offer the versatility to be used in most applications that require a submersible pump with solids-handling capabilities.

Gorman-Rupp's commitment to our original philosophy of innovation, continuous improvement, unparalleled quality and customer service continues to set us apart from others.





Gorman-Rupp is committed to meeting your fluid-handling requirements long after installation. The quality manufacturing and testing that go into every SF Series® pump guarantee long-lasting, trouble-free operation. And we provide industry-leading warranty and service to support our products and ensure your peace of mind.

Value

SF Series® pumps are designed to minimize your energy utilization. Additionally, with the quality manufacturing and testing that goes into every Gorman-Rupp product, you benefit from minimal service interruptions and some of the lowest maintenance in the industry. Gorman-Rupp delivers the best ROI by ensuring low operating costs for decades.

Parts and Service

When you need a replacement part for your SF Series, you'll have it fast. With tens of thousands of genuine Gorman-Rupp parts on hand, we fill and ship 99% of parts orders within 24 hours. Should your SF Series pump or ReliaSource® pump package require service, our worldwide network of factory-trained distributors is ready to quickly respond to your needs. With just one number to call for parts and service, it's easy and convenient to keep your equipment performing as it should.

Peace of Mind

At Gorman-Rupp, we don't just say our pumps are reliable. Unlike standard 90-day or one-year warranties, we guarantee every part and working component of an SF Series pump for five years. With Gorman-Rupp, reliable performance is always guaranteed.



SF Series® pumps are available in a variety of configurations including portable/construction, or as part of an engineered ReliaSource® packaged pumps system.



SF SERIES®

Submersible Solids-Handling Pumps

Built to the same exacting standards you've come to expect from Gorman-Rupp, SF Series® pumps are designed for easy maintenance and constructed for long life.

Optimal Performance

Gorman-Rupp SF Series® pumps are designed and built using the latest technologies, resulting in a product that provides optimal performance.

All SF Series pump models feature NEMA Premium Efficiency motors and wet end designs that minimize your energy utilization. Additionally, SF Series vortex pumps provide industry-leading pumping efficiencies.

While energy consumption and pumping efficiency are critical in evaluating performance, these are not the only factors considered in the design of the SF Series. A pump needs to consistently provide the required liquid movement in a variety of applications, so we also focused on designing a product that will provide long-lasting, reliable operation. While some competitors use gimmicks to "handle" solids, all SF Series pumps pass a 3" spherical solid. The motors are press-fit into our patented finned motor housing, to provide superior cooling, and combined with standard Class H insulation result in increased motor life.

Easy To Maintain

Eventually, all mechanical equipment requires maintenance, whether it is preventative or repair. Gorman-Rupp has designed the SF Series with this in mind.

Channel pumps incorporate externally-adjustable face clearances to quickly maintain optimal pumping efficiency.

All models include moisture and temperature sensors on each motor phase to minimize the risk of costly motor damage.

Most models' terminal housing and cable assemblies are designed with color-coded, snap-together connections for easy in-the-field cable changes.

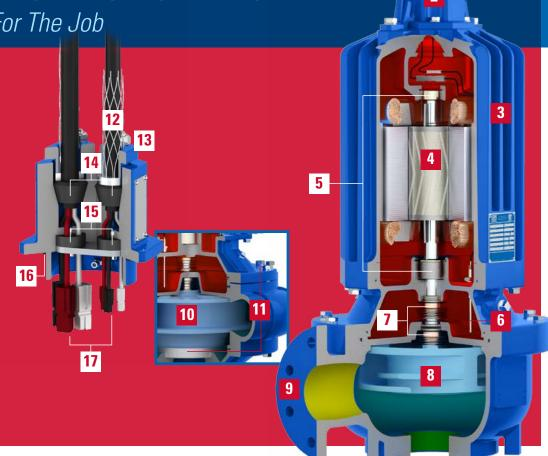
Most models' terminal housing and cable connections are specifically designed for easy in-the-field cable replacements.



The Right Pump For The Job

Specifications

Pump Size: 3" (75 mm), 4" (100 mm), 6" (150 mm), 8" (200 mm) Max. Capacity: 3400 GPM (214.5 lps) Max. Solids: 3" (76.2 mm) Max. Head: 170' (51.8 m) Materials of Construction: Cast Iron, Ductile Iron Horsepower: 3 HP to 75 HP





All SF Series® pumps feature a standard five-year warranty.

SF Series® Vortex Pumps

- 01 | Stainless Steel Lifting Bail
- 02 | Field Replaceable Terminal Housing & Motor Cable
- 03 | Patented Heat-Extracting Motor Housing
- 04 | NEMA Premium Efficiency (IEC IE3) Motor
- 05 | Heavy-Duty Ball Bearings
- **06** | Dual Chamber Moisture Detection
- **07** | Mechanical Seals
- **08** | Vortex Impeller
- 09 | ANSI 125# Flange Metric Is Available

SF Series® Channel Pumps*

- 10 | 3" Solids-Handling Enclosed Impeller
- 11 | Externally Adjustable Wearplate

Field Replaceable Terminal Housing & Motor Cable

- 12 | Strain-Relieving Cord Grip
- 13 Terminal Gland
 To Compress Cable Bushing
- 14 | Cable Bushing Seals
 For Leaks External To The Cable
- 15 Lead Bushing Seals
 Each Lead Individually, Preventing Wicking
- 16 | O-Ring
 To Seal Terminal To Motor Housing
- 17 | Snap-Together Cable Connectors



Each SF Series® pump is built-to-order. You select the impeller trim to meet your specific condition point. Then the motor is sized to match the impeller trim.

Installed Where You Need It

Whether your pump installation requires permanent, semi-permanent, or portable placement, SF Series® pumps will fit the bill.
All SF Series pumps come standard with either

ANSI 125# or DIN flanges on both the suction and discharge sides, ready to fit up to your permanent pipe configuration or to match up to most

> manufacturers' guide shoes for replacement installation.

For semi-permanent slide rail installations, Gorman-Rupp offers an easy-to-install base elbow. Guide shoes include a rubber seal that directs all flow into the discharge piping without relying on a flush metal-to-metal fit-up that can wear and allow leaks. All SF Series guide rail systems use 2" rail as standard, maintaining consistency when used in multiple stations.

Portable/ Construction Configuration

When portability is required, SF Series pumps can be attached to a rugged stand that maintains clearances for solids passage. In addition, we offer an optional tight-radius flanged elbow for easy connection to discharge hose or piping.

Wet Pit Installations

Agency Approvals





Most SF Series pump models are available with CSA C-US approval for standard locations and FM and CSA C-US approval for hazardous (Class I, Division 1, Groups C & D) locations.

GORMAN-RUPP SF SERIES®

Submersible Solids-Handling Pumps

While much of our reputation has been built on the success of our self-priming pumps, Gorman-Rupp has been producing high-quality, longlasting submersible pumps since 1960. With over 80 years of manufacturing experience, hundreds of thousands of pump installations worldwide and one of the leading distribution networks in the world, you'll find a wealth of knowledge and expertise behind every

Gorman-Rupp pump.

SF Series® Vortex Pumps



SFEV3A/SFEV3B/ SFV3A/SFV3B

Size: 3" (75 mm) SFV3A Pictured



SFEV4A/SFV4A/SFV4B

Size: 4" (100 mm) SFV4B Pictured



SFV4C/SFV4D/SFV4E

Size: 4" (100 mm)

Packaged System



SF Series®

ReliaSource® aboveground submersible valve package (ASVP)

SF Series® Channel Pumps



SF4A/SF4B/SF4C/SF4D/ SFS4A/SFS4B

Size: 4" (100 mm) SF4C Pictured



SF6B/SF6C/SF6D

Size: 6" (150 mm)
SF6B Pictured



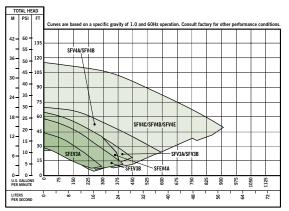
SF8B Size: 8" (200 mm)

Optional Accessories

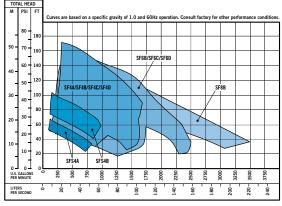
- Industrial & Municipal ReliaSource[®] Packages With Integrinex[™] Controls
- Control Panels & Complete Stations

Pump Performance Data

SF Series® Vortex



SF Series® Channel



FLUID-HANDLING EQUIPMENT DESIGNED WITH YOUR NEEDS IN MIND



- ★ Manufacturing Facilities
- Gorman-Rupp USA Mansfield, Ohio, USA Gorman-Rupp Canada St. Thomas, Ontario, Canada

Gorman-Rupp Europe Culemborg, Netherlands Namur, Belgium

Gorman-Rupp Africa Cape Town, South Africa Durban, South Africa Johannesburg, South Africa (Headquarters)

Distribution Centers

Dubai, United Arab Emirates Grand Prairie, Texas, USA Culemborg, Netherlands

Engineering and manufacturing superiority has been the hallmark of Gorman-Rupp since our inception in 1933. Today we bring our products to life in some of the most efficient, modern and state-of-the-art manufacturing facilities in the world. Gorman-Rupp has a selection of nearly 3,000 pump models, and our world-class team of distributors has worked closely with thousands of end users around the world. We have the proven expertise and the resources to specify, manufacture, test and service your pump, and to ensure reliable performance for the long haul.







GORMAN-RUPP PUMPS

P.O. BOX 1217 MANSFIELD, OHIO 44901-1217 | USA TEL: 419.755.1011 | FAX: 419.755.1251



